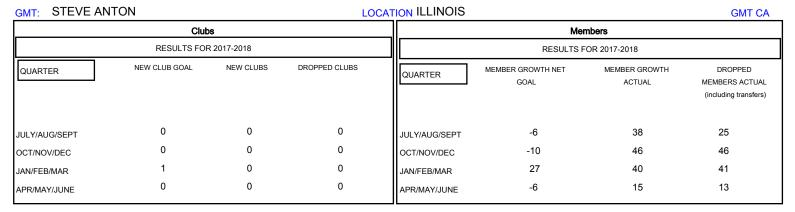
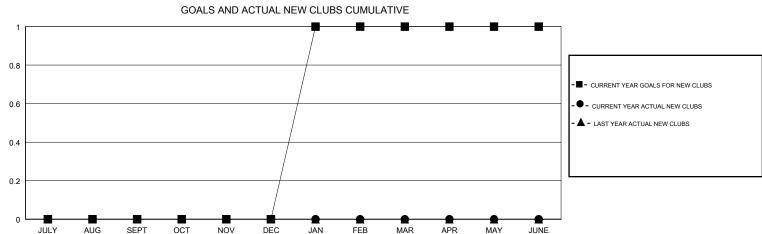


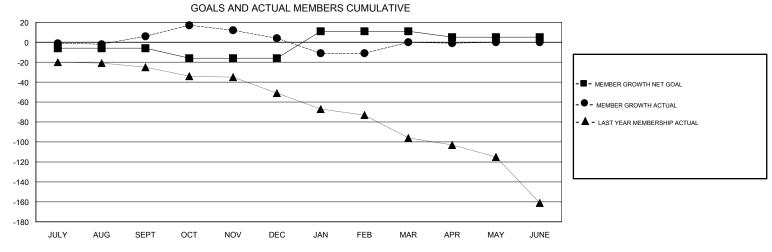
## MONTHLY MEMBERSHIP PROGRESS REPORT

## District 1 BK

Results as of: 04/30/2018







DROPPED CLUBS: 0		35 CLUBS OF 69 ADDED 1 OR MORE NEW MEMBERS	GENDER DISTRIBUTION  MALE 1,577 (78.65%)  FEMALE 428 (21.35%)	
DROPPED MEMBERS			Women Percentage Fiscal Year Goal: 25%	
DECEASED	27	CLICK HERE FOR CUMULATIVE MEMBERSHIP DATA	TOTAL FAMILY UNIT MEMBERS	283
CLUB CANCELLED	0			145
OTHER	98		FAMILY MEMBERS PAYING HALF 1.	
TOTAL	125			